The Scope of Family Violence in Ohio

The Ohio Family Violence Prevention Project December 5, 2014





Strategy

To identify, analyze and disseminate useful data related to the scope and consequences of family violence in Ohio.

Family Violence

Ongoing pattern

Occurs within a trusting relationship

Family Violence

- Child maltreatment
 - Neglect; physical/sexual/emotional abuse
- Intimate partner violence
 - Teen dating violence; physical/sexual abuse
- Elder abuse
 - Neglect; physical/sexual/emotional abuse; financial exploitation

Not Included

emotional abuse





Neglecting disabled young adults



bullying

Elderly self-neglect

Workplace sexual harassment



Family Violence

Common

Consequential

Changeable

Strategy

Credible
Local
Put in context
Raise questions
Accessible

Useful data

- Credible
- Put in context
- Local
- Raise questions
- Accessible

Credible

- Use multiple sources
- Independent review
- Use conservative assumptions
- Openly state sources and methods

Sources: Survey data

National Elder Maltreatment Study

Ohio Medicaid Assessment Survey

US Census

Youth Risk Behavior Survey (CDC)

Sources: Agency Data

Agency Data

Adult Protective Services (ODJFS)

DV Civil Protection Orders (SCO)

DV Shelter Counts (AGO)

Ohio Incident-Based Reporting System (ODPS)

SACWIS (ODJFS)

SRIs in Long Term Care Facilities (AGO)

Credible

- Use multiple sources
- Independent review
- Use conservative assumptions
- Openly state sources and methods

Tim Sahr, Principal Investigator Kenny Steinman, Director

Georgia Anetzberger, Case Western Reserve University Carol Dayton, Consultant and Educator Donna Dickman, Partnership for Violence Free Families Gary Heath, Ohio Department of Public Safety Jill Jackson, Ohio Department of Education Katie Maguire Jack, The Ohio State University College of Social Work Ursel McElroy Drake, Ohio Attorney General's Office Dawna-Cricket-Martita Meehan, Miami University Christine Mulvin, HealthPath Foundation of Ohio Nancy Neylon, Ohio Domestic Violence Network Diana Ramos-Reardon, Supreme Court of Ohio Kristen Rost, Ohio Children's Trust Fund Debra Seltzer, Ohio Department of Health Robert Shapiro, Cincinnati Children's Hospital Medical Center Kristin Smith Shrimplin, YWCA of Greater Cincinnati Jo Simonsen, Ohio Domestic Violence Network Jonathan Thackeray, Nationwide Children's Hospital

Credible

- Use multiple sources
- Independent review
- Use conservative assumptions
- Openly state sources and methods

The Scope of Family Violence in Ohio: Sources and Methods

2014 update

Prepared by Kenneth J. Steinman Timothy J. Sahr,

The Ohio Family Violence Prevention Project

December 1, 2014

The Ohio Family Violence Prevention Project is
a project of the Ohio Colleges of Medicine Government Resource Center
with support from the HealthPath Foundation of Ohio. For more information, please visit <u>grc osu edu/familyviolenceprevention</u>





TABLE OF CONTENTS

INTRODUCTION	
What is family violence?	
Key characteristics of the data	
The accuracy of the data	
Avoid comparing counties	4
When are differences noteworthy?	
SOURCES AND METHODS FOR INDICATORS OF FAMILY VIOLENCE	
Population estimates	
Reports of abuse or neglect filed with children's services	
Child victims of a substantiated/indicated case of abuse or neglect	
Substantiated/Indicted reports of child abuse or neglect	8
Children in custody	
Children in homes with an adult who reports recent intimate partner violence	
Children who take shelter in a local domestic violence shelter	9
Women who are physically assaulted by a current or former partner	10
Women who take shelter in a local domestic violence shelter	10
Teenage females (15-19) who experience physical dating violence	1
Teenage females (15-19) who are forced to do sexual things by someone they are dating	13
Victims involved in domestic violence incidents handled by law enforcement	13
Petitions for domestic violence civil protection orders	10
Seniors in the community who are abused, neglected, or financially exploited	10
Reports of abuse, neglect or exploitation filed for seniors in the community	1
Seniors in long term care facilities who are abused, neglected, or financially exploited	20
Reports of abuse, neglect or financial exploitation for seniors in long term care facilities	20
SOURCES AND METHODS FOR OTHER HEALTH ISSUES	2
Current cigarette use (teenage females, 15-19)	2
Pregnancies (teenage females, 15-19)	2
Injuries in motor vehicle crashes (teenage females, 15-19; women, 18-64; seniors, 60+)	2
New cancer cases (children, 0-17; women, 18-64; seniors, 60+)	2
Injuries from falls that result in a trip to an emergency department (seniors, 60+)	2
ACKNOWLEDGEMENTS	2
Ohio Family Violence Prevention Project Working Group	24

Each year in Ohio...

- >30,000 children (0-17) are abused or neglected
- >65,000 women (18-64) are physically assaulted by a current or former partner
- >105,000 seniors (60+) are abused, neglected or financially exploited

Child maltreatment: >30,000


- 81,608 reports are filed with children's services
- 14,711 reports of neglect are substantiated/indicated
- 11,764 reports of physical abuse "
- 5,246 reports of sexual abuse "
- 2,160 reports of emotional abuse "
- 4,341 take shelter with DV shelter

Physical IPV: >65,000 (women 18-64)

46,654 victims in DV incidents involving police

19,081 petitions for DV civil protection orders

4,761 take shelter in a DV shelter



Elder abuse: >105,000 (seniors 60+)

8,010 reports to adult protective services

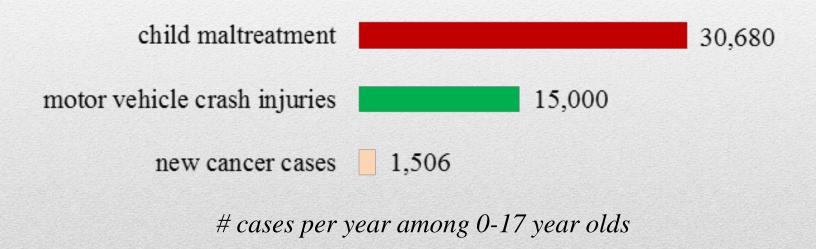
2,374 reports investigated by Attorney General



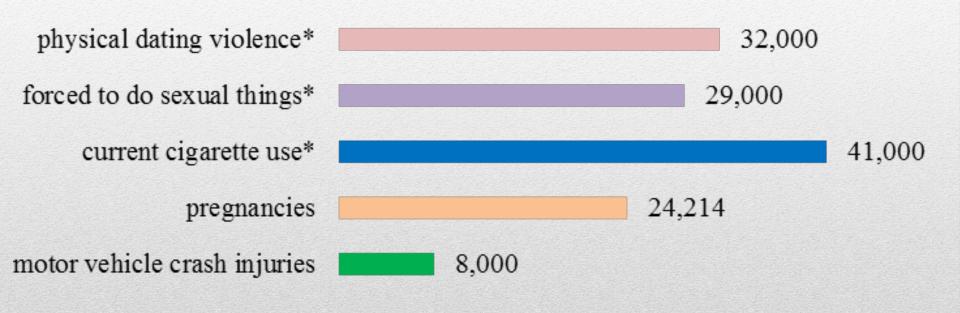
Useful data

- Credible
- Put in context
- Local
- Raise questions
- Accessible

Comparing child maltreatment to other threats to children's health in Ohio



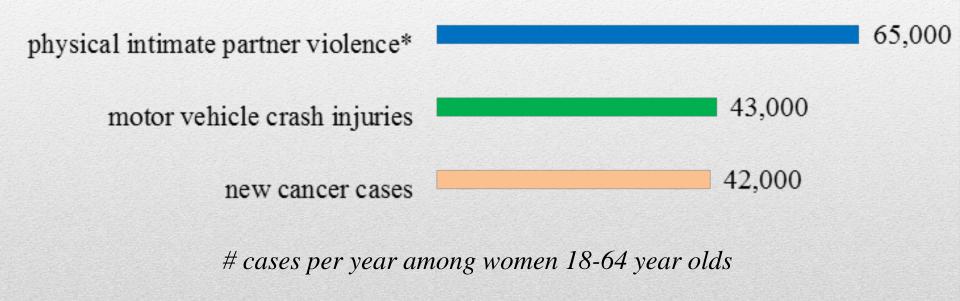
Comparing teen dating violence to other threats to teenage females' health in Ohio



cases per year among females 15-19 year olds

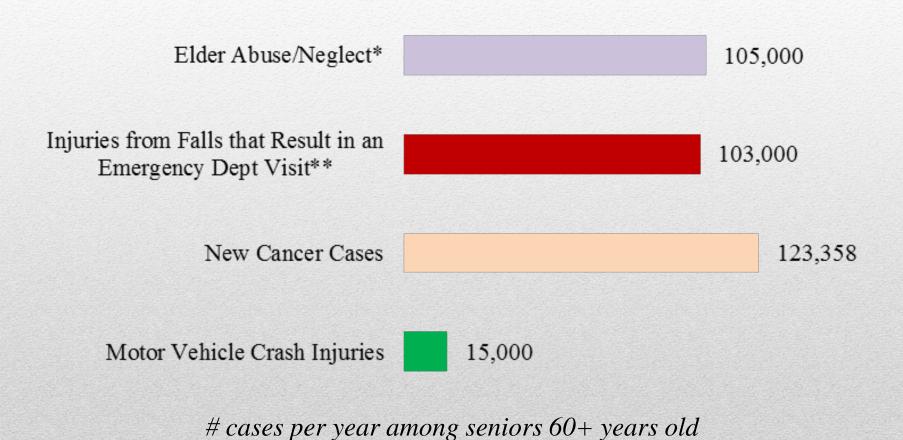
^{*}Rounded estimate based on the 95% lower confidence limit of survey data

Comparing physical IPV to other threats to women's health in Ohio



^{*}Rounded estimate based on the 95% lower confidence limit of survey data

Comparing elder abuse to other threats to seniors' health in Ohio



^{*}Rounded estimate based on the 95% lower confidence limit of survey data

^{**}Rounded estimate interpolated from state and national data

Useful data

- Credible
- Put in context
- Local
- Raise questions
- Accessible

Each year in Franklin County...

- 3,379 children (0-17) are abused or neglected
- >7,070 women (18-64) are physically assaulted by a current or former partner
- >7,870 seniors (60+) are abused, neglected or financially exploited

Physical IPV: >7,070 (Franklin County, women 18-64)

7,213 victims in DV incidents involving police

2,085 petitions for DV civil protection orders

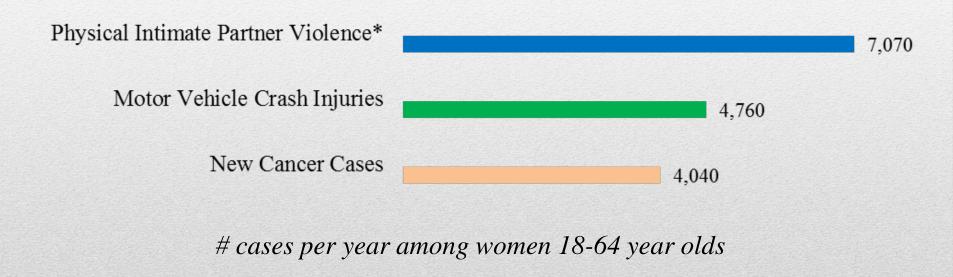
244 take shelter in a DV shelter

Comparing child maltreatment to other threats to children's health in Franklin County



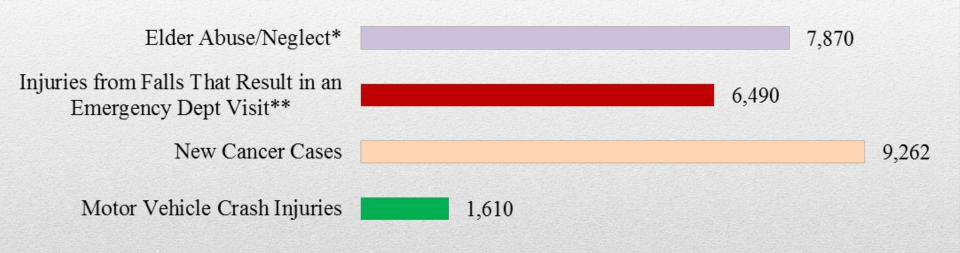
cases per year among children 0-17

Comparing physical IPV to other threats to women's health in Franklin County



^{*}Rounded estimate based on the 95% lower confidence limit of survey data

Comparing elder abuse and neglect to other threats to seniors' health in Franklin County



cases per year among seniors 60+


^{*}Rounded estimate based on the 95% lower confidence limit of survey data

^{**}Rounded estimate interpolated from state and national data

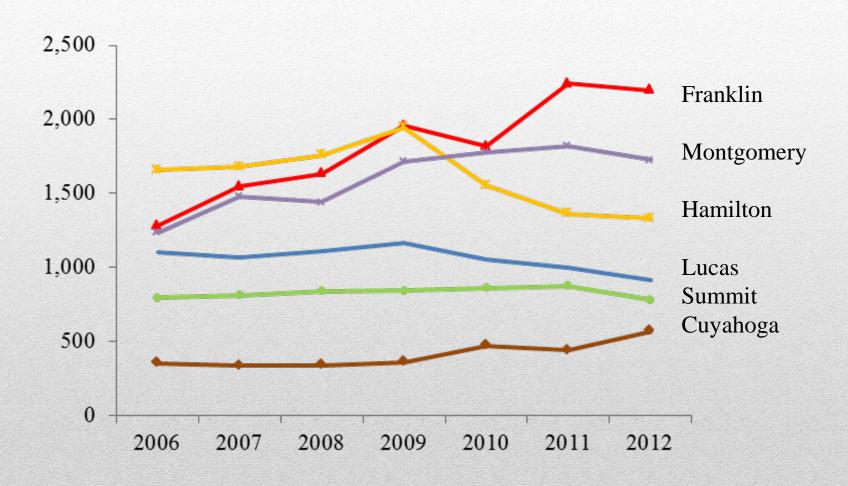
Useful data

- Credible
- Put in context
- Local
- Raise questions
- Accessible

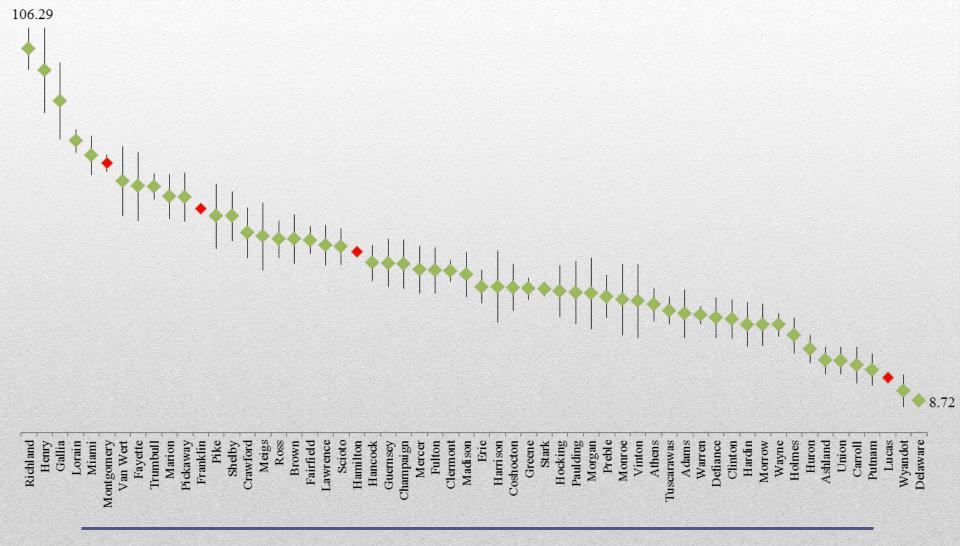
of Petitions for Domestic Violence Civil Protection Orders per 10,000 residents (with 95% CI) in 5 County Types in Ohio, 2010-2012



of Petitions for Domestic Violence Civil Protection Orders in 6 Major Metropolitan Counties, 2006-2012

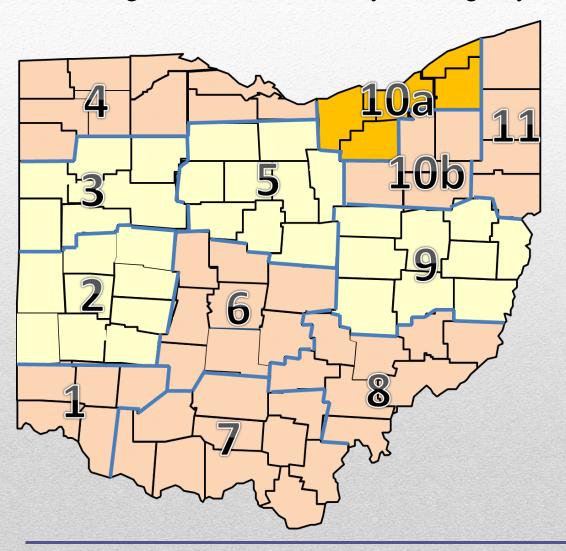


Ohio Family Violence Prevention Project Source: The Supreme Court of Ohio, Domestic Violence Program Annual mean # of victims involved in domestic violence incidents per 10,000 residents, in 53 Ohio counties, 2010-2012



Ohio Family Violence Prevention Project Source: Ohio Incident Based Reporting System Error bars represent 95% CIs

Annual mean # of SRI's of abuse, neglect, exploitation per 100 senior residents of long term care facilities: by Area Agency on Aging, 2010-2012



Above state average

Similar to state average

Below state average

Ohio Family Violence Prevention Project

Source: Ohio Attorney General, Medicaid Fraud Control Unit

Useful data

- Credible
- Put in context
- Local
- Raise questions
- Accessible

Products

- 1 interactive website
- 360 updated county/regional profiles
- 1 statewide summary/methodology report
- 2 policy briefs
 - Elder financial abuse / DV fatality reviews
- 4 local forums
 - Cambridge, Dayton, Clermont County, TBA





Intimate Partner Violence in Greene County

Intimate partner violence involves physical, sexual, and/or emotional violence that occurs in the context of a current or former relationship. The most serious injuries and adverse consequences of intimate partner violence are disproportionately experienced by women. A perpetrator often abuses power in order to control his partner. To illustrate the scope and consequences of child maltreatment, we present the most accurate and recent available data. Nonetheless, they omit many cases that never come to the attention of the authorities.

Each year, for the 53,215 women (18-64) in our County:

> 950 are physically assaulted by a current or former partner*

63 take shelter in a local domestic violence shelter**

And for the 7,259 females (15-19) in our County:

- > 580 experience physical dating violence*
- > 530 are forced to do sexual things by someone they are dating*

And for the 34,810 children (0-17) in our County:

> 620 live in homes where an adult reports intimate partner violence is occurring*

64 take shelter in a local domestic violence shelter**

In addition, across our County:

643 victims are involved in domestic violece incidents recorded by law enforcement***

221 domestic violence civil protection orders are filed

Some quick notes about these figures:

- *Rounded, conservative estimate, based on the 95% lower confidence limit of survey data.
- **Figures for domestic violence shelters of ny include those located in Greene County. Some residents may use shelters elsewhere. "n/a" indicates there are no domestic violence shelters in this county. Figures for adults may include a small number of victims 65+.
- ***Includes incidents recorded through the Ohio Incident Based Reporting System. "n/a" indicates there was insufficient data to compute a figure for this area.

Do not compare figures to data published previously. The methods and definitions have changed.

Please see our Sources and Methods report for more information.

Intimate Partner Violence in

Greene County

Intimate partner violence involves physical, sexual and/or emotional violence that occurs in the context of a current or former relationship. A perpetrator often abuses power in order to control his partner. The most serious injuries and adverse consequences of intimate partner violence are disproportionately experienced by women. To illustrate the scope and consequences of intimate partner violence, we present the most accurate and recent available data. Nonetheless, they omit many cases that never come to the attention of the authorities.

Each year, among the 53,215 women (18-64) in our area...

>950 are physically assaulted by an current or former partner*

63 take shelter in a local domestic violence shelter**

Each year, among the 7,259 teenage females (15-19) in our area...

>580 experience physical dating violence*

>530 are forced to do sexual things by someone they are dating*

Each year, among the 34,810 children (0-17) in our area...

>620 live in homes where intimate partner violence is occurring*

64 take shelter in a local domestic violence shelter**

In addition, across the area...

221 petitions for domestic violence civil protection orders are filed

643 victims are involved in domestic violence incidents handled by law enforcement***

Some quick notes about these figures
*Rounded estimate, based on the 95%
lower confidence limit of survey data

**Figures for domestic violence shelters only include those located in Greene County. Some residents may use shelters elsewhere. "n/a" indicates there are no domestic violence shelters in this area. Figures for adults may include a small number of victims 65%.

***Includes incidents recorded through the Ohio Incident Based Reporting System. "n/a" indicates that there were insufficient data to compute a figure for this area.

Do not compare figures to data published previously: the methods and definitions have changed.

This profile is part of a series developed by the Ohio Family Violence Prevention Project – a project of the Ohio Colleges of Medicine Government Resource Center with support from the HealthPath Foundation of Ohio.

For more information and a description of how we calculated these figures, please visit: grc.osu.edu/familyviolenceprevention

To talk with someone about intimate partner violence, contact: Ohio Domestic Violence Network 1-800-934-9840

Suggested citation: Ohio Colleges of Medicine Government Resource Center. Intimate Partner Violence in Greene County. Columbus, OH: Author; 2014.





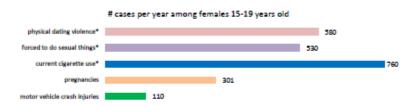
Family Violence is COMMON, CONSEQUENTIAL and CHANGEABLE!

Ohio Family Violence Prevention Project



*Rounded, conservative estimate, based on the 95% lower confidence limit of survey data

Comparing dating violence to other threats to female teenagers' health in Greene County



*Rounded, conservative estimate, based on the 95% lower confidence limit of survey data

Petitions for domestic violence civil protection orders (DVCPOs)



Annual rate of DVCPO's per 10,000 adults [with 95%Cls] Some victims use DVCPOs to seek protection from an abusive partner for themselves and endangered loved ones.

For years, Ohio counties have tallied DVCPOs in a similar manner, so these data are useful to examine trends and geographic differences. The chart at left suggests that the rate of DVCPOs in Greene County has remained relatively steady over time. And the chart above suggests that the current rate is lower than the rate in other comparable areas. These findings could be due to the ability of victims to request CPOs as well as the underlying incidence of violence. For a discussion of when differences and changes are noteworthy, please refer to our methods report.

Family Violence is COMMON, CONSEQUENTIAL and CHANGEABLE!

Conclusion

Family violence is

- Common
- Consequential
- Changeable

Prevention is essential to future approaches

Thank you

grc.osu.edu/familyviolenceprevention

#FVOhio